

UNDERSTANDING THE 2010 CENSUS AND THE AMERICAN COMMUNITY SURVEY & WHAT IT MEANS FOR IOWA DATA USERS JULY 2011

State Data Center
State Library of Iowa
www.iowadatacenter.org

1



2010 Census and the American Community Survey

- 2010 Census: Short form collected from all households and group quarters
- American Community Survey (ACS): Combined short and long forms collected from a *sample* of households and group quarters



Counts and Estimates

- Population <u>counts</u> are produced from the decennial census
- ACS data are estimates, <u>not</u> counts of the population or housing



2010 Census



- Total population count
- □ Sex
- Age
- Race
- Hispanic Origin
- Household relationship
- Owned/rented

Demographic Characteristics



- □ Sex
- Age
- Race
- Hispanic Origin

Social Characteristics




- Education
- Marital Status
- **Fertility**
- Grandparent Caregivers
- Veterans
- **Disability Status**



Economic Characteristics

- Income
- Benefits
- **Employment Status**
- Occupation
- Industry
- Commuting to Work
- Place of Work





Housing Characteristics





- Tenure
- Occupancy & Structure
- Housing Value
- Taxes & Insurance
- Utilities
- Mortgage/Monthly Rent



Methodology

- About 3 million addresses each year
- Mail out and mail back
- Continuously collected

Similarities with Census 2010

- Same demographic characteristics reported
- Same broad set of political and statistical geographic areas including census tracts and block groups



Key Differences from Census 2010

- 2010 census data do not include social, economic, or housing characteristics
- Beginning in 2010, data for all geographic areas will be produced every year versus once every 10 years
- Census 2010 data describe the population and housing as of April 1, 2010 while ACS data describe a period of time



- Goal of ACS is to produce data comparable to the
 2000 census long form data
- Estimates will cover the same geographic areas as
 2000 census but with smaller sample sizes
- Smaller sample sizes results in reductions in the reliability of estimates



Time Periods for Estimates

- Point in time estimate: Characteristics of an area on a specific date, such as April 1 (decennial census)
- Period estimate: Average characteristics of an area over a specific time period, such as one calendar year (ACS)
- Multi-year estimate: A period estimate that encompasses more than one calendar year, such as 3 or 5 calendar years (ACS)

Population Thresholds for ACS Estimates

	1-year estimates	3-year estimates	5-year estimates
65,000 + people	X	X	X
20,000+ people		X	X
Less than 20,000 people			X

Iowa Geographic Area Types

Type of Geographic Area	Total Number of Areas	Number of Areas with a Population of 65,000 or more	Number of Areas with a Population of 20,000 or more
Congressional districts*	5	5	5
Metropolitan statistical areas	9	9	9
Micropolitan statistical areas	15	0	12
Urban areas	98	8	16



Iowa Geographic Area Types

Type of Geographic Area	Total Number of Areas	Number of Areas with a Population of 65,000 or more	Number of Areas with a Population of 20,000 or more
Counties	99	9	35
Townships	1,660	0	0
Places	947	5	22
School districts	364	7	29

Accessing data from the 2010 Census and the American Community Survey

State Data Center website

www.iowadatacenter.org



You are here: Home

Home About Us About Census Data Data Maps Publications Iowa Quick Facts

State Data Center

The State Data Center of Iowa is your source for population, housing, business and government statistics about Iowa, including data from the U.S. Census Bureau, Iowa state agencies, and other state and federal sources. We're here to help--if you don't find what you need, contact us!

(State Data Center staff, Gary Krob and Betty Johnston)

News and Announcements

- 2010 population, race, and Hispanic or Latino block data by county
- Information on the American Community Survey
- Subscribe to the SDC mailing list to receive announcements about new data releases and training

« March 2011 »

Su Mo Tu We Th Fr Sa

6 7 8 9 10 11 12

13 14 **15** 16 17 18 19

20 21 22 23 24 25 26

27 28 29 30 31

1 2 3 4 5

Featured Data

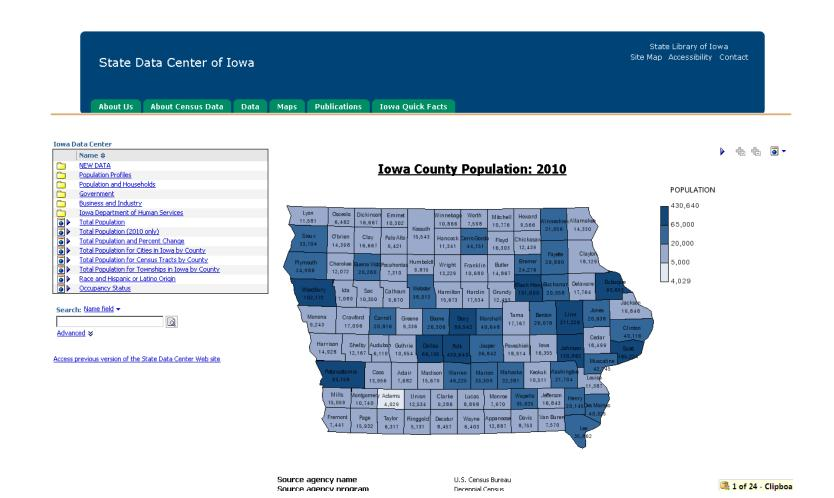
- Women in Iowa: 2011
- · Accessing the new State Data Center website
- Population and Race data from the 2010 Census

Related Sites

American Fact Finder
US Census Bureau
Population Estimates Program
Census Tract Look-un

State Data Center data

http://data.iowadatacenter.org

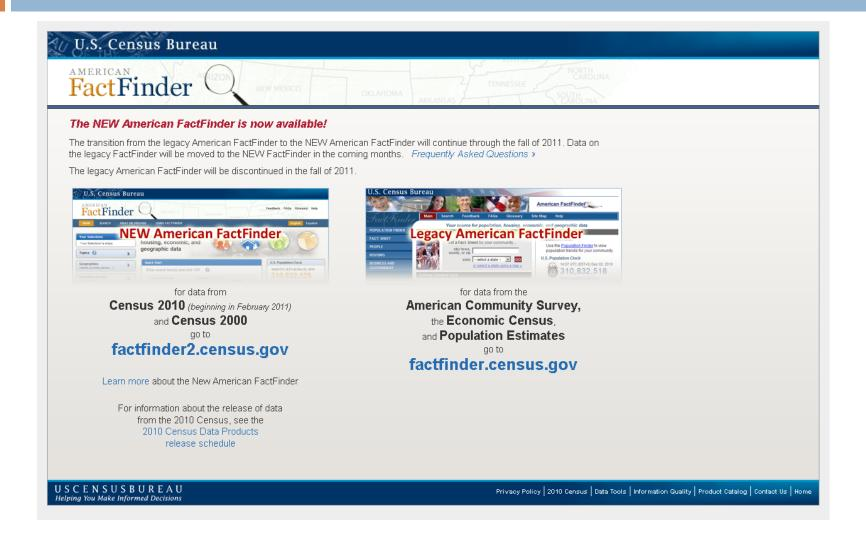


2010 Census portal

http://2010.census.gov/2010census/data/



The American Factfinder



State Data Center Services

- □ Facts online
- □ Answers to data requests
- Custom data tabulations
- □ Data mapping
- Statistical profiles of Iowa communities and Iowa population groups
- □ Consultations on appropriate uses of data
- □ Referrals to quality data sources

For More Information:

State Data Center

Gary Krob, Coordinator (515) 281-6618

(800) 248-4483

<u>census@lib.state.ia.us</u> <u>www.iowadatacenter.org</u>